Surname_____

Other Names _____

Centre Number_____

Candidate Number_____

Candidate Signature

Level 3 Certificate MATHEMATICAL STUDIES

Paper 2B Critical path and risk analysis

1350/2B

Wednesday 23 May 2018 Morning

Time allowed: 1 hour 30 minutes

For this paper you must have:

- a clean copy of the Preliminary Material and the Formulae Sheet (enclosed)
- a scientific calculator or a graphics calculator
- a ruler.

At the top of the page, write your surname and other names, your centre number, your candidate number and add your signature.



INSTRUCTIONS

- Use black ink or black ball-point pen. Pencil should only be used for drawing.
- Answer ALL questions.
- You must answer the questions in the spaces provided. Do not write on blank pages.
- Show all necessary working; otherwise, marks for method may be lost.
- Do all rough work in this book. Cross through any work you do not want to be marked.
- The FINAL answer to questions should be given to an appropriate degree of accuracy.
- You may NOT refer to the copy of the Preliminary Material that was available prior to this examination. A clean copy is enclosed for your use.



INFORMATION

- The marks for questions are shown in brackets.
- The maximum mark for this paper is 60.
- You may ask for more answer or graph paper, which must be tagged securely to this answer booklet.
- The paper reference for this paper is 1350/2B.

DO NOT TURN OVER UNTIL TOLD TO DO SO



Answer ALL questions in the spaces provided.

- **1** Use BREXIT from the Preliminary Material.
- 1 (a) The UK population was 65 million in June 2016

What percentage of the population, correct to one decimal place, were eligible voters for the EU membership referendum?

Circle your answer. [1 mark]

51.771.571.672.3

1 (b) One improvement that could be made to each graph in the Preliminary Material would be to label the axes.

Suggest TWO other improvements that could be made to each graph. [4 marks]

GRAPH 1: EU immigration in the UK

Improvement 1



GRAPH 2: Brexit's impact on the pound
Improvement 1
Improvement 2

www.xtrapapers.com

BLANK PAGE

1 (c) For 2015, the UK paid the EU £14.6 billion.

During the campaign, Vote Leave claimed that the EU costs the UK over £350 million every week.

Is Vote Leave's claim justified?

You MUST show your working. [2 marks]



1 (d) Many people made comments on social media about the referendum.

Here are three of the comments.

TIM: "Nearly 20% of eligible voters didn't vote in the EU referendum."

KELLY: "The ratio of Remain votes to Leave votes is close to 12 : 13"

LARISSA: "If 2 million of those who didn't vote at all had voted to remain in the EU, Remain would have won with over 51% of the votes."

Using the tables on pages 4 and 5 of the Preliminary Material, check the validity of these comments.

You MUST show your calculations. [7 marks]

Tim's comment



Kelly's comment



www.xtrapapers.com

BLANK PAGE

arissa's comment	
	

[Turn over]



Maria is planning to move to Spain. She wants to buy a house which, including all associated fees, will cost €327 500

In May 2014 she opened a Spanish bank account with a deposit of £17 000 The account pays no interest.

The current exchange rate is £1 = €1.08

This is a decrease of 10% from the May 2014 rate.

Maria owns a house in England which she bought for £253 000. She has no mortgage. The house is now worth 12.5% more than she paid for it.

Advise Maria on whether the money she gets from selling her house in England, together with the money in her Spanish bank account, will be enough to buy the house in Spain.

You MUST show your working. [6 marks]







BLANK PAGE

[Turn over]



A company has two offices, Office A and Office B, at different locations.

The company carries out a survey into the main ways of travelling to work by employees at both offices.

Number of employees Main way of travelling to work Office A Office B 34 38 Bus Train 57 50 31 80 Car 22 **Bicycle** 36 13 Walking **49** Other 25 11

The results are shown in the table below.

3 (a) An employee is chosen at random from all employees who travel to work by bus or train.

Calculate the probability that the employee is from Office A. [2 marks]

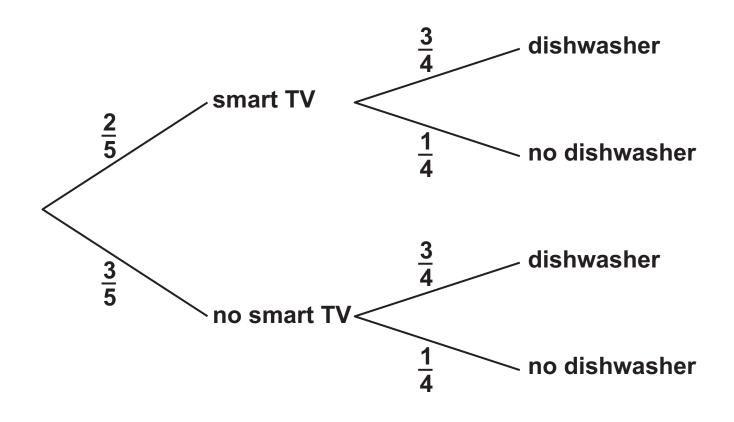


	Answer
3 (b)	One of the offices is in the centre of a town. The other office is in a business park, 10 miles outside the town.
	State which office, A or B, is more likely to be in the centre of the town. Give a reason for your answer. [2 marks]
[Turn ov	ver]

4 Hugo asks 40 students at his school if they have at home:

- a smart TV
- a dishwasher.

He uses their answers to construct the tree diagram below.



4 (a) Hugo claims that, for these students, "having a smart TV" and "having a dishwasher" are independent.

Explain why Hugo's claim is correct. [1 mark]



4 (b)	In Hugo's school there are 1220 students.
4 (b) (i)	Estimate the number of students in Hugo's school who have neither a smart TV nor a
	dishwasher at home. [2 marks]
	Answer
[Turn ove	er]

www.xtrapapers.com

BLANK PAGE

4 (b) (ii) State ONE assumption you made in question 4 (b) (i). [1 mark]

21

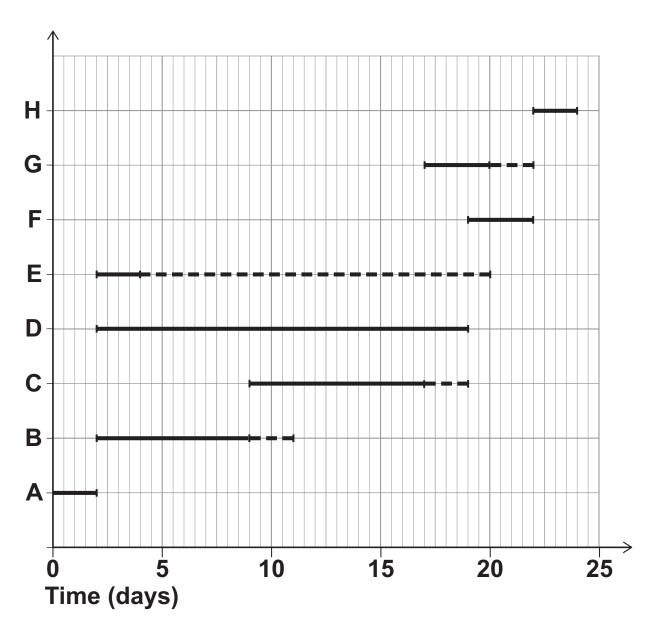
[Turn over]



- A Discuss plans with customer
- **B** Remove old fittings
- C Plaster walls
- D Order and collect doors and windows
- E Order and collect floorboards
- F Fit doors and windows
- G Lay floorboards
- H Paint walls, doors and windows

Sandy draws the Gantt diagram opposite showing these activities.



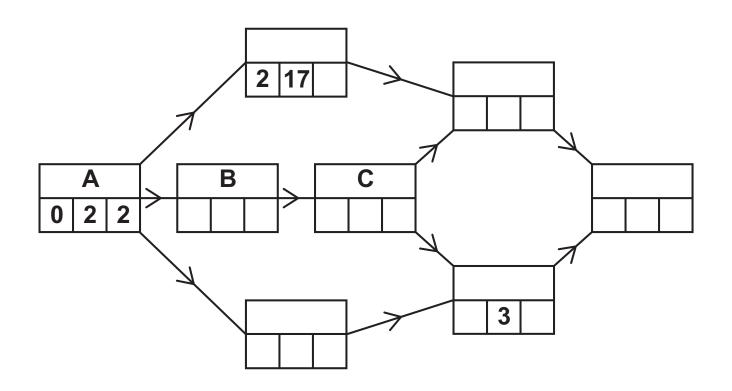


[Turn over]



BLANK PAGE

5 (a) (i) Complete the activity network to show the activities represented in the Gantt diagram. [4 marks]



5 (a) (ii) State the critical path. [1 mark]

Answer _____

5 (a) (iii) What is the LATEST possible start time for activity E?

Circle your answer. [1 mark]

2 days 4 days 18 days 20 days

[Turn over]



www.xtrapapers.com

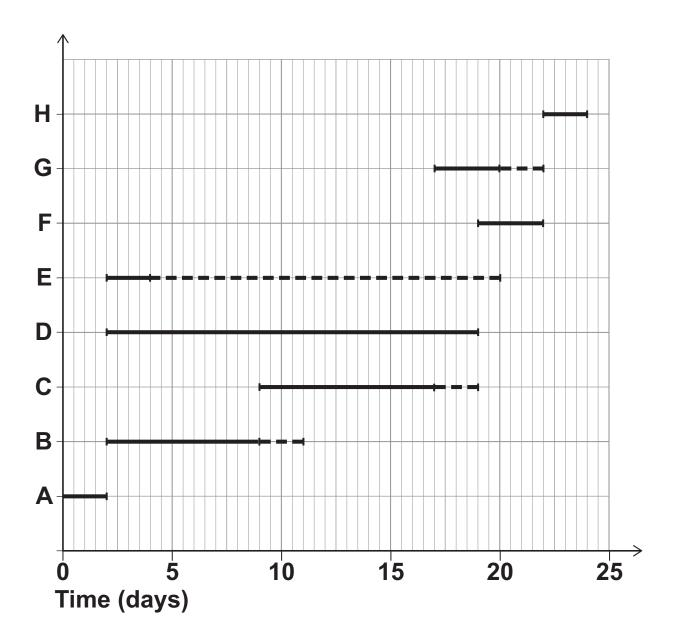
BLANK PAGE

How many days in total would it take her to complete the project? [2 marks]

Answer _____

[Turn over]

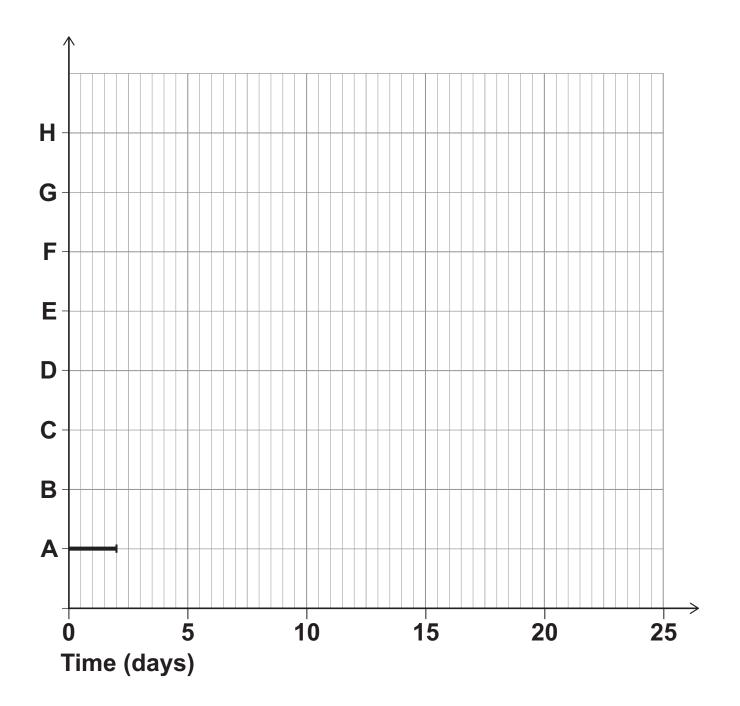




The Gantt diagram from page 23 is shown below to help you.



- 5(b) Sandy decides not to do all the work herself. Before the start of the project, Sandy finds out that activity D will take only 14 days.
- 5 (b) (i) Complete the Gantt diagram below so that it includes this new information and any other changes which occur as a result. [5 marks]





www.xtrapapers.com

BLANK PAGE

5(b)(ii) State the new float time for activity E. [1 mark]

______days

[Turn over]



Statisticians collect data on the number of points won by tennis players when they are serving.

If the player gets their first serve in, they have a chance to win the point on their first serve. If the player does not get their first serve in, they get a second serve and have a chance to win the point on that serve.

A statistician uses data about the tennis player Venus Williams to work out the probabilities in the table.

EVENT	Probability
Venus gets her first serve in	0.68
Venus wins the point if she gets her first serve in	0.80
Venus wins the point if she does not get her first serve in	0.49

6 (a) Work out the probability of Venus Williams winning the point when she is serving.[3 marks]



	Answer
6 (b)	For a particular tournament, a tennis racket manufacturer offers Venus Williams a bonus payment of 50 y dollars, where y % is the percentage of points that she wins when she is serving.
	Estimate the expected bonus payment that Venus Williams receives. [1 mark]
	Answerdollars
[Turn o	ver]



BLANK PAGE

6(c) The statistician works out the following probabilities for another tennis player, Johanna Konta, when she is serving.

EVENT	Probability
Johanna gets her first serve in	0.66
Johanna wins the point if she gets her first serve in	0.75
Johanna wins the point if she does not get her first serve in	x

The probability of Johanna Konta winning the point when she is serving is 0.69Calculate the value of x, giving your answer to two significant figures. [4 marks]

Answer



7 A building company hires a crane to complete a large construction project.

The hire charge is £3000 per week when booked in advance.

If the crane is needed for longer than booked, the hire charge for each extra week is £9000

You are working for the company as the project manager.

You expect that the construction project will need a crane for 10 weeks.

You estimate that there is a 40% chance that the project will be delayed and the crane will be needed for longer than 10 weeks.

You estimate that, if the project is delayed, there is a 90% chance that the crane will be needed for 1 extra week and a 10% chance that the crane will be needed for 2 extra weeks.

You offer the building company three options:

• OPTION A

Hire the crane for 10 weeks. If the project is delayed, pay the increased hire charge.


- OPTION B Hire the crane for 11 weeks.
 If the project is further delayed, pay the increased hire charge.
- OPTION C Hire the crane for 12 weeks.



7 (a) Advise the building company on which of the three options they should choose. Base your advice on the expected cost of each option. [8 marks]






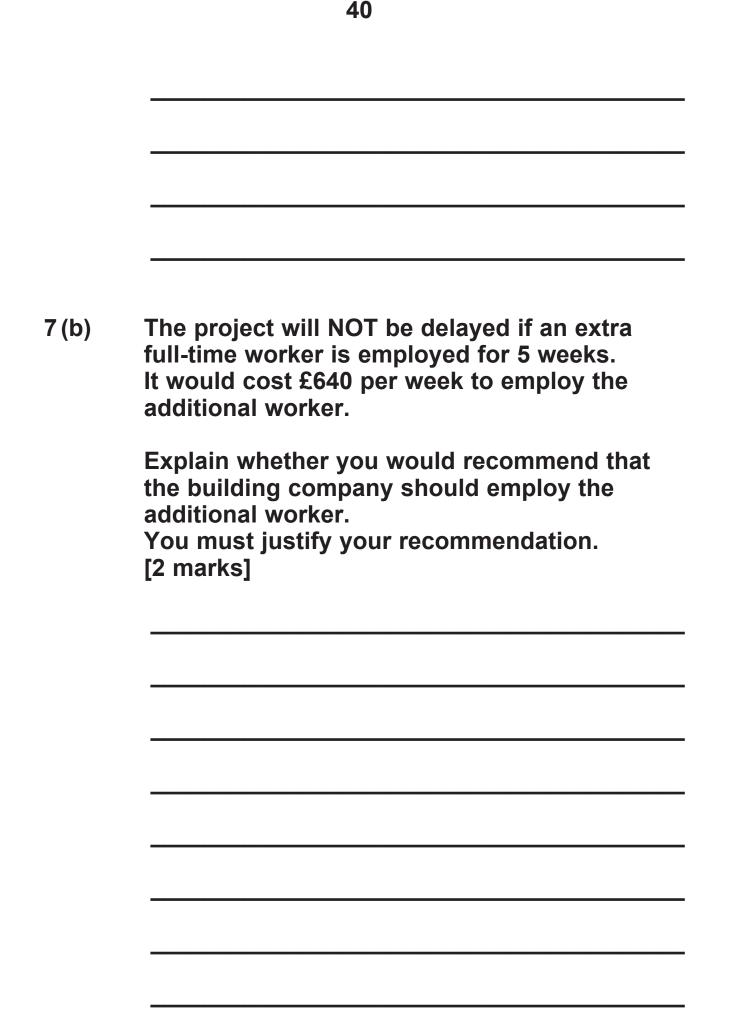














END OF QUESTIONS



BLANK PAGE

For Examiner's Use		
Examiner's Initials		
Question	Mark	
1		
2		
3		
4		
5		
6		
7		
TOTAL		

Copyright information

For confidentiality purposes, from the November 2015 examination series, acknowledgements of third party copyright material will be published in a separate booklet rather than including them on the examination paper or support materials. This booklet is published after each examination series and is available for free download from www.aqa.org.uk after the live examination series.

42

Permission to reproduce all copyright material has been applied for. In some cases, efforts to contact copyright-holders may have been unsuccessful and AQA will be happy to rectify any omissions of acknowledgements. If you have any queries please contact the Copyright Team, AQA, Stag Hill House, Guildford, GU2 7XJ.

Copyright © 2018 AQA and its licensors. All rights reserved.

