

CAMBRIDGE INTERNATIONAL EXAMINATIONS

Cambridge International Advanced Level

MARK SCHEME for the October/November 2014 series

9705 DESIGN AND TECHNOLOGY

9705/33

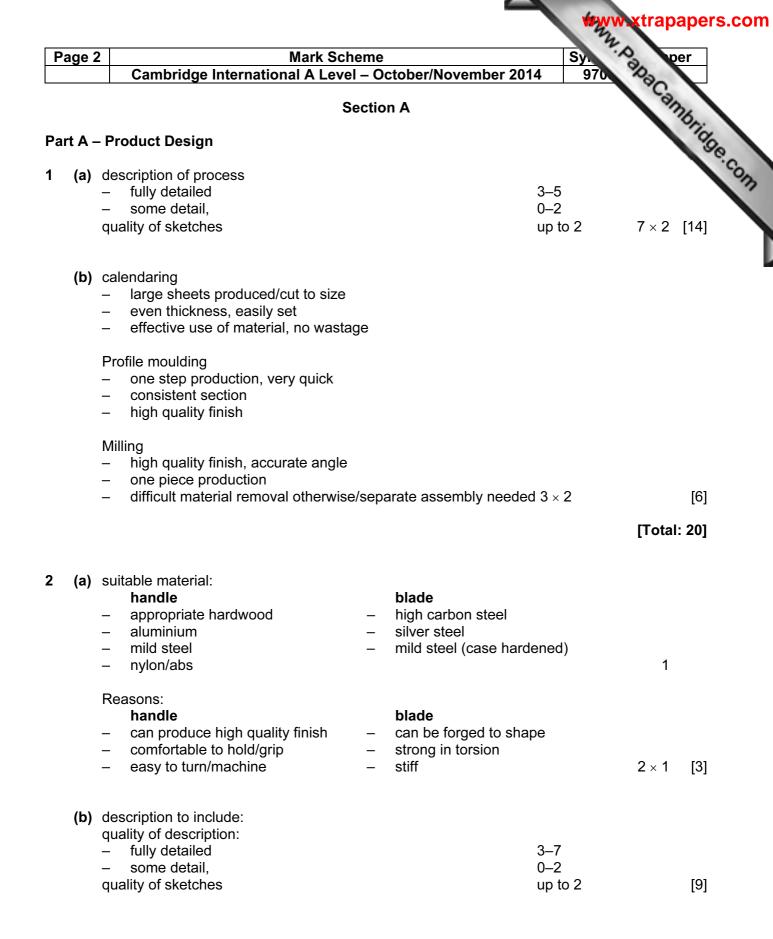
Paper 3, maximum raw mark 120

This mark scheme is published as an aid to teachers and candidates, to indicate the requirements of the examination. It shows the basis on which Examiners were instructed to award marks. It does not indicate the details of the discussions that took place at an Examiners' meeting before marking began, which would have considered the acceptability of alternative answers.

Mark schemes should be read in conjunction with the question paper and the Principal Examiner Report for Teachers.

Cambridge will not enter into discussions about these mark schemes.

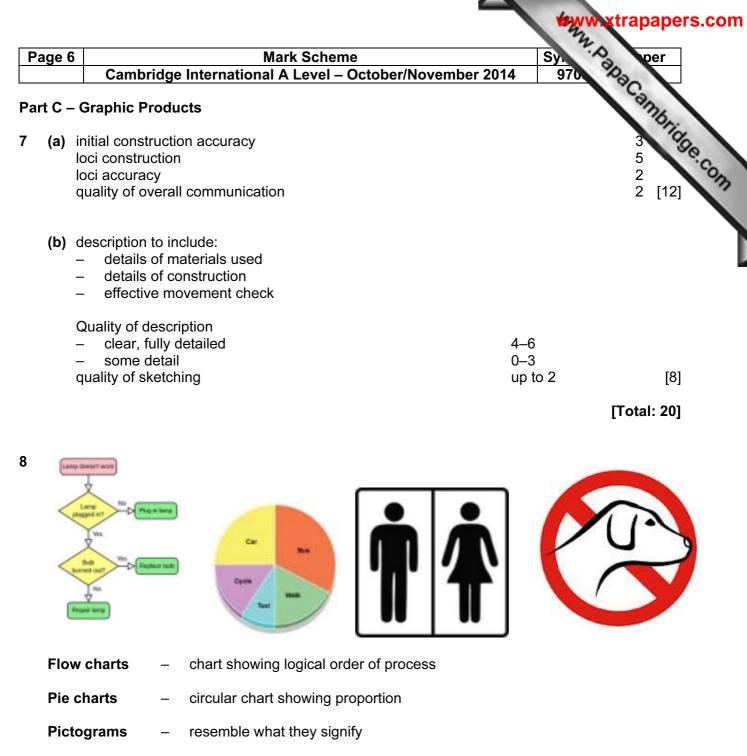
Cambridge is publishing the mark schemes for the October/November 2014 series for most Cambridge IGCSE[®], Cambridge International A and AS Level components and some Cambridge O Level components.



Page 3	Mark Scheme	Syl ovember 2014 970	oer ber
	Cambridge International A Level – October/No	ovember 2014 970	1000
(c) ex	planation could include:		197
(0) 0/	change in process;		10.
_	change in materials;		19
_	use of jigs, formers, moulds;		
_	simplification of design.		A share oer
Q	uality of explanation:		
_	logical, structured	4–6	
_	limited detail,	0–3	
qı	uality of sketches	up to 2	[8]
			[Total: 20]
Diam			
	ssion could include: aterial/production cost		
	blume of production		
	arketing/advertising		
	pe of product		
	rget market		
– er	nergy/profit mark-up and other costs		
	nation of issues		
	ide range of relevant issues	5–9	
– lir	nited range	0–4	
	y of explanation		
	gical, structured	4–7	
– lir	nited detail,	0–3	
	orting examples/evidence		
	pecific products		
	pecific materials/manufacturing methods	4	
– sp	pecific details of market	4	
			[Total: 20]

Page 4	Mark Scheme	Sy. Sy per
	Cambridge International A Level – October/	November 2014 970
rt B – F	Practical Design	ann
(a) (i	i) anticlockwise	
(i	i) $\frac{2 \times 3}{1 \ 2}$ [1] $= \frac{6}{2}$ [1] $= 3:1 \ [1]$	Sy. November 2014 970
(b) 2	400 × 100 + 4400 × 150 = 9000 × B	2
В	$B = \frac{900000}{9000} = 100 \mathrm{N}$	2
(c) w _	vays could be: gussets, braces, ribs, lamination, triangulation	
G	Quality of explanation:	
_	logical, structured limited detail,	6–10 0–5
	uality of sketches	2 [
		[Total: 2
(a) –	bevel gears	1
_	 sprocket and chain worm and worm wheel 	1
_	pulley	1
	or each: product/application	1
q	uality of explanation	up to 2 [4 ×
(c) e	explanation could include:	
_	weight friction	
_	noise wear	
C	Quality of explanation:	2.4
_	 logical, structured limited detail, 	3–4 0–2
		[Total: 2

Page 5	Mark Scheme	Sy.	er per
Cambri	dge International A Level – October/No	vember 2014 970	Day
wedge shaped	ool – chisel, lathe tool, drill		Ashacambridg
Heat	 welding/cutting torch, laser cutte 	er	195
Shearing actior	– guillotine, tin snips		
(a) quality of de	scription		
	Ily detailed	3–5	
 – some de quality of sk 		0–3 up to 2	[2 × 7]
(b) quality of ex			
-	structured	3–4	10 01
– limited o	letali	0–2	[2 × 3]
			[Total: 20]




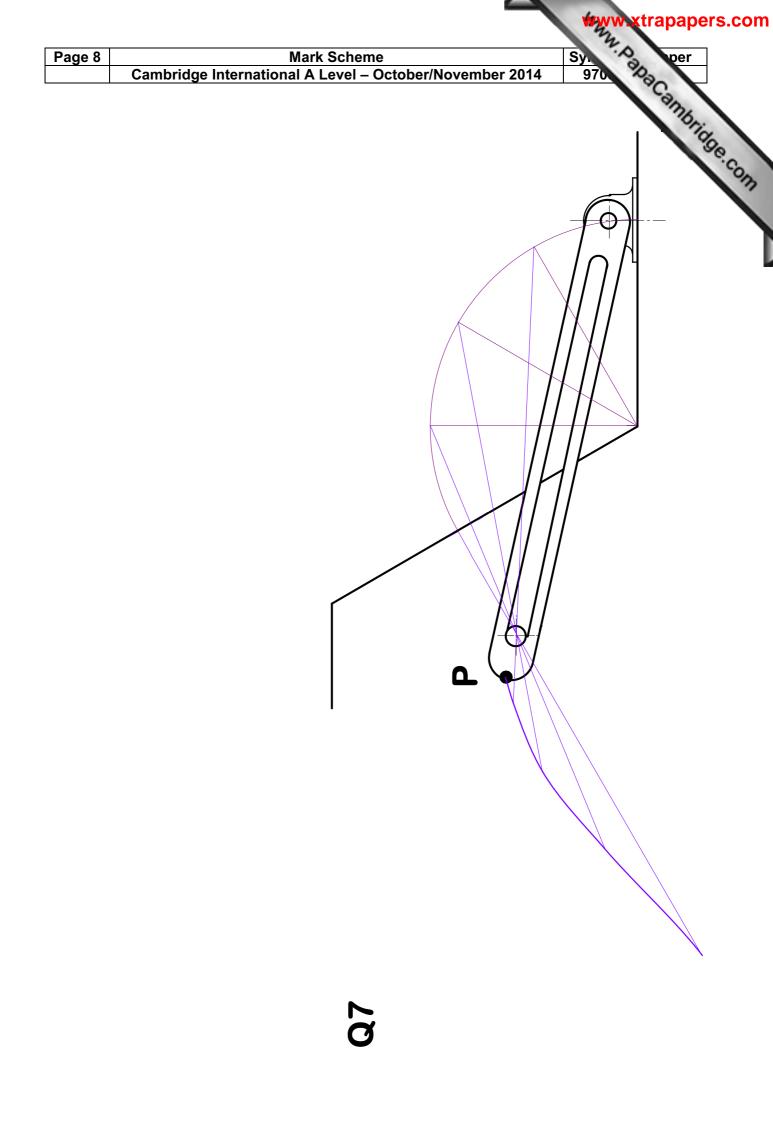
Ideograms – graphic symbol that reflects idea or concept, (also Chinese characters)

Quality	of	exp	lanation:
---------	----	-----	-----------

_	logical, structured	4–5	
-	limited detail	0–3	[4 × 5]

[Total: 20]





Mark SchemeSyCambridge International A Level – October/November 2014970

Section B

Analysis

Page 9

Analysis of the given situation/problem.

Specification

Detailed written specification of the design requirements. At least five specification points other than those given in the question.

Exploration

Bold sketches and brief notes to show exploration of ideas for a design solution, with reasons for selection.

—	range of ideas	[5]
_	annotation related to specification	[5]
_	marketability, innovation	[5]
_	evaluation of ideas, selection leading to development	[5]
_	communication	[5]

Development

Bold sketches and notes showing the development, reasoning and composition of ideas into a single design proposal. Details of materials, constructional and other relevant technical details.

_	developments	[5]
_	reasoning	[5]
—	materials	[3]
—	constructional detail	[7]
-	communication	[5]

Proposed solution

Produce drawing/s of an appropriate kind to show the complete solution.

—	proposed solution	[10]
-	details/dimensions	[5]

Evaluation

Written evaluation of the final design solution.

[Total: 80]

[5]

[5]