

Cambridge International Examinations


Cambridge International Advanced Subsidiary and Advanced Level

PHYSICS 9702/32

Paper 3 Advanced Practical Skills 2

May/June 2017

CONFIDENTIAL INSTRUCTIONS



Great care should be taken to ensure that any confidential information given does not reach the candidates either directly or indirectly.

No access to the Question Paper is permitted in advance of the examination.

If you have any problems or queries regarding these Confidential Instructions, please contact Cambridge stating the Centre number, the nature of the query and the syllabus number quoted above.

email info@cie.org.uk phone +44 1223 553554 fax +44 1223 553558

This document consists of 6 printed pages and 2 blank pages.



Preparing apparatus

These Confidential Instructions detail the apparatus required for the experiments in the Question Paper. It is essential that absolute confidentiality is maintained in advance of the examination: the contents of these Confidential Instructions must not be revealed either directly or indirectly to candidates.

No access is permitted to the Question Paper in advance of the examination.

Number of sets of apparatus

The number of sets of apparatus provided for each experiment should be $\frac{1}{2}N$, where N is the number of candidates taking the examination. There should, in addition, be a few spare sets of apparatus available in case problems arise during the examination.

Organisation of the examination

Candidates should be allowed access to the apparatus for each experiment for one hour only. After spending one hour on one experiment, candidates should change over to the other experiment. The order in which a candidate attempts the two experiments is immaterial.

Assistance to candidates

Candidates should be informed that, if they find themselves in real difficulty, they may ask the Supervisor for practical assistance, but that the extent of this assistance will be reported to the Examiner, who may make a deduction of marks.

Assistance should only be given:

when it is asked for by a candidate,

or as directed in the Notes sections of these Confidential Instructions,

or where apparatus is seen to have developed a fault.

Assistance should be restricted to enabling candidates to make observations and measurements. Observations and measurements must not be made for candidates, and no help should be given with data analysis or evaluation.

All assistance given to candidates must be reported on the Supervisor's Report.

Faulty apparatus

In cases of faulty apparatus (not arising from a candidate's mishandling) that prevent the required measurements being taken, the Supervisor may allow extra time to give the candidate a fair opportunity to perform the experiment as if the fault had not been present. Any action taken must be reported on the Supervisor's Report.

Supervisor's Report

The Supervisor should complete the Supervisor's Report on pages 7 and 8 and enclose it in the envelope containing the answers of the candidates. If more than one envelope is used, a copy of the report must be enclosed in each envelope.

Question 1

Apparatus requirements (per set of apparatus unless otherwise specified)

Wooden strip of length 90.0 cm, with approximate cross-section $2 \text{ cm} \times 1 \text{ cm}$. See Note 1.

One woodscrew of approximate length 2 cm. See Note 1.

105cm length of resistance wire. The wire should have a resistance of approximately $20\,\Omega\,\text{m}^{-1}$ (e.g. 0.20mm diameter constantan, 36swg constantan, 0.25mm diameter nichrome or 32swg nichrome). See Note 1.

3 V d.c. power supply (e.g. two 1.5 V cells).

Switch.

Eleven connecting leads.

Three crocodile clips, suitable for connecting to leads. See Note 2.

Two voltmeters, each with a range of 0–20 V and reading to 0.01 V. Multimeters set to this range are suitable provided the range switch is fixed and any unused terminals are covered.

Two resistors each with resistance $10\,\Omega$ and power rating 0.5W (e.g. RS Components product code 132-012). Each should be fitted with terminals to enable connection to leads.

Metre rule with a millimetre scale.

Notes

Screw the woodscrew into the wooden strip half-way along its length.
Wrap the middle of the resistance wire tightly around the woodscrew.
Wrap the ends of the resistance wire over the ends of the wooden strip, and secure them with tape, as shown in Fig. 1.1.

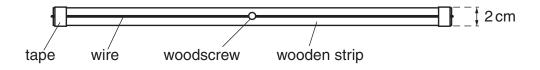


Fig. 1.1

- 2 The jaws of the crocodile clips should be cleaned so that they make good electrical contact with the wire.
- 3 The apparatus should be laid out on the bench. If the apparatus is to be used by another candidate, then it should be restored to its original state.

Information required by Examiners

Resistance per metre of the resistance wire.

Sample set of numerical results, clearly labelled "Supervisor's Results" and obtained out of sight of the candidates by the Supervisor, who should be a teacher of Physics or other competent physicist.

Question 2

Apparatus requirements (per set of apparatus unless otherwise specified)

Five expendable springs each with approximate outside diameter 15 mm, approximate coiled length 20 mm and approximate spring constant 25 Nm⁻¹ (e.g. Philip Harris product code B8G87194). See Note 1.

50g mass hanger.

100g slotted mass to fit on the mass hanger. The diameter of the 100g slotted mass should be greater than the diameter of the mass hanger.

Stand, boss and clamp.

Stopwatch reading to 0.1 s or better.

180° protractor with 1° divisions.

Metre rule with a millimetre scale.

Adhesive tape (e.g. Sellotape) and scissors.

Notes

1 Two springs should be linked together in series, and the other three springs should be linked together in series, as shown in Fig. 2.1.

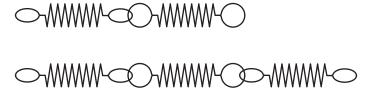


Fig. 2.1

2 The apparatus should be laid out on the bench. If the apparatus is to be used by another candidate, then it should be restored to its original state. Any adhesive tape attached to the springs should be removed, or new sets of springs should be provided.

Information required by Examiners

Sample set of numerical results, clearly labelled "Supervisor's Results" and obtained out of sight of the candidates, who should be a teacher of Physics or other competent physicist.

© UCLES 2017 9702/32/CI/M/J/17

5

BLANK PAGE

6

BLANK PAGE

Permission to reproduce items where third-party owned material protected by copyright is included has been sought and cleared where possible. Every reasonable effort has been made by the publisher (UCLES) to trace copyright holders, but if any items requiring clearance have unwittingly been included, the publisher will be pleased to make amends at the earliest possible opportunity.

To avoid the issue of disclosure of answer-related information to candidates, all copyright acknowledgements are reproduced online in the Cambridge International Examinations Copyright Acknowledgements Booklet. This is produced for each series of examinations and is freely available to download at www.cie.org.uk after the live examination series.

Cambridge International Examinations is part of the Cambridge Assessment Group. Cambridge Assessment is the brand name of University of Cambridge Local Examinations Syndicate (UCLES), which is itself a department of the University of Cambridge.

9702/32

This form should be completed and sent to the Examiner with the scripts.

SUPERVISOR'S REPORT

The Supervisor's Report should give full details of:

- (a) any help given to a candidate (including the nature of the help given and the name and candidate number of the candidate);
- **(b)** any cases of faulty apparatus (including the nature of the problem, the action taken to rectify it, any additional time allowed, and the name and candidate number of the candidate);
- (c) any accidents that occurred during the examination;
- (d) any other difficulties experienced by candidates, or any other information that is likely to assist the Examiner, especially if this information cannot be discovered in the scripts.

Cases of individual hardship, such as illness, bereavement or disability, should be reported directly to Cambridge on the normal Special Consideration Form.

Information required by Examiners

Resistance per metre of the resistance wire used in Question 1 .				
	resistance per metre = Ωm^{-1}			
2.	For each question, please enclose a sample set of numerical results, obtained out of sight of the candidates and clearly labelled "Supervisor's Results"			

Supervisor's Report

_			
Superv	ienr'e	Report ((continued)

Declaration

(to be signed by the Supervisor)

The preparation of this practical examination has been carried out so as to maintain fully the security of the examination.

Signed		
Name		
Centre number		
Name of Centre		

© UCLES 2017 9702/32/CI/M/J/17