Surname	Centre Number	Candidate Number
Other Names		0



GCSE - NEW

3420UA0-1



PHYSICS – Unit 1: Electricity, Energy and Waves

HIGHER TIER

MONDAY, 19 JUNE 2017 - MORNING

1 hour 45 minutes

For Examiner's use only				
Question	Maximum Mark	Mark Awarded		
1.	8			
2.	12			
3.	10			
4.	9			
5.	16			
6.	13			
7.	12			
Total	80			

ADDITIONAL MATERIALS

In addition to this paper you may require a calculator, a ruler and a drawing compass.

INSTRUCTIONS TO CANDIDATES

Use black ink or black ball-point pen.

Write your name, centre number and candidate number in the spaces at the top of this page. Answer **all** questions.

Write your answers in the spaces provided in this booklet.

INFORMATION FOR CANDIDATES

The number of marks is given in brackets at the end of each question or part-question.

Question 6(a) is a quality of extended response (QER) question where your writing skills will be assessed.

Equations

current = voltage resistance	$I = \frac{V}{R}$
total resistance in a series circuit	$R = R_1 + R_2$
total resistance in a parallel circuit	$\frac{1}{R} = \frac{1}{R_1} + \frac{1}{R_2}$
energy transferred = power × time	E = Pt
power = voltage × current	P = VI
power = current ² × resistance	$P = I^2 R$
% efficiency = $\frac{\text{energy [or power] usefully transferred}}{\text{total energy [or power] supplied}} \times 100$	
density = mass volume	$ \rho = \frac{m}{V} $
units used (kWh) = power (kW) \times time (h) cost = units used \times cost per unit	
wave speed = wavelength × frequency	$v = \lambda f$
$speed = \frac{distance}{time}$	
pressure = $\frac{\text{force}}{\text{area}}$	$p = \frac{F}{A}$
p = pressure V = volume T = kelvin temperature	$\frac{pV}{T}$ = constant
	$T/K = \theta/^{\circ}C + 273$
change in = mass × specific heat × change in thermal energy capacity temperature	$\Delta Q = mc\Delta\theta$
thermal energy for a = mass × specific latent change of state heat	Q = mL
force on a conductor (at right = magnetic field × current × length angles to a magnetic field) strength carrying a current	F = BIl
$V_1 = \text{voltage across the primary coil} \\ V_2 = \text{voltage across the secondary coil} \\ N_1 = \text{number of turns on the primary coil} \\ N_2 = \text{number of turns on the secondary coil}$	$\frac{V_1}{V_2} = \frac{N_1}{N_2}$

SI multipliers

Prefix	Multiplier
р	10 ⁻¹²
n	10 ⁻⁹
μ	10 ⁻⁶
m	10 ⁻³

Prefix	Multiplier
k	10 ³
М	10 ⁶
G	10 ⁹
Т	10 ¹²

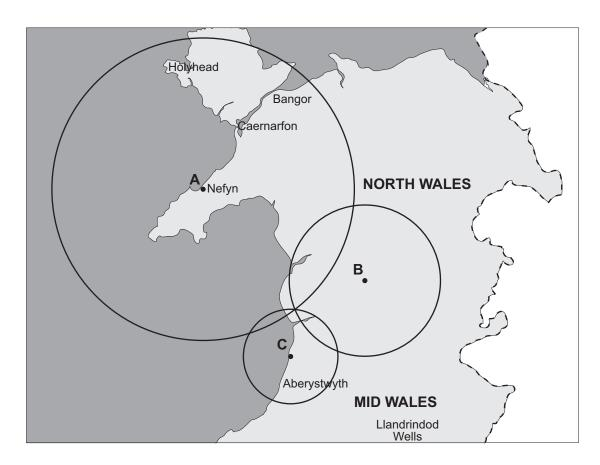
© WJEC CBAC Ltd.

(3420UA0-1)

BLANK PAGE

Answer all questions.

1. The waves from an earthquake can be monitored by seismological stations located on the surface of the Earth.




The diagram shows circles drawn around three seismological stations ${\bf A}$, ${\bf B}$ and ${\bf C}$ in Mid and North Wales. The radius of each circle shows the distance of the epicentre from each station.

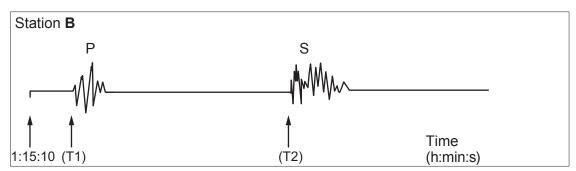
(a)	(1)	Label on the diagram with a cross (X) the location of the epicentre.	[1]
	(ii)	Explain why at least three seismological stations are needed to locate epicentre.	[2]
(b)	•	ain which station (A , B or C) detected the earthquake first.	[2]

(c) The diameter of the circle around station A **is double** the diameter of the circle around station B.

The earthquake happened at 1 hour: 15 minutes: 10 seconds (1:15:10) in the morning.

The following signals were obtained at stations ${\bf A}$ and ${\bf B}$.





Due to an error on the equipment the **arrival times** (T1 and T2) for the two signals were not recorded at station **B**.

Using signal information from station **A**, determine the times that the P waves and the S waves arrived at station **B**. Explain how you arrived at your answers. [3]

.....

Arrival time of P waves (T1) = hours minutes seconds.

Arrival time of S waves (T2) = _____ hours ____ minutes ____ seconds.

2. A family from Wales researched photovoltaic (PV) cells before they bought some. They were told by the manufacturer that they could expect the PV cells to generate 3400 kWh of electricity per year. **Figure 1** shows the energy generated in kWh from PV cells in a typical year in Wales. This was included in an advert for the PV cells.

Figure 1

Energy generated (kWh) 550 500 450 400 350 300 250 200 150 100 50 Jan Feb Sep Oct Nov Dec Mar Apr May Jun Jul Aug

(a)	3400 kWh annually.				[2]

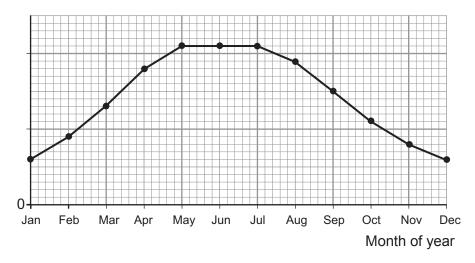
Month of year

(b) Sunshine data for Wales over the last 30 years was obtained from the Welsh MET weather office. **Figure 2** shows the mean number of sunshine hours for each month in Wales.

Examiner only

Figure 2

Mean number of sunshine hours

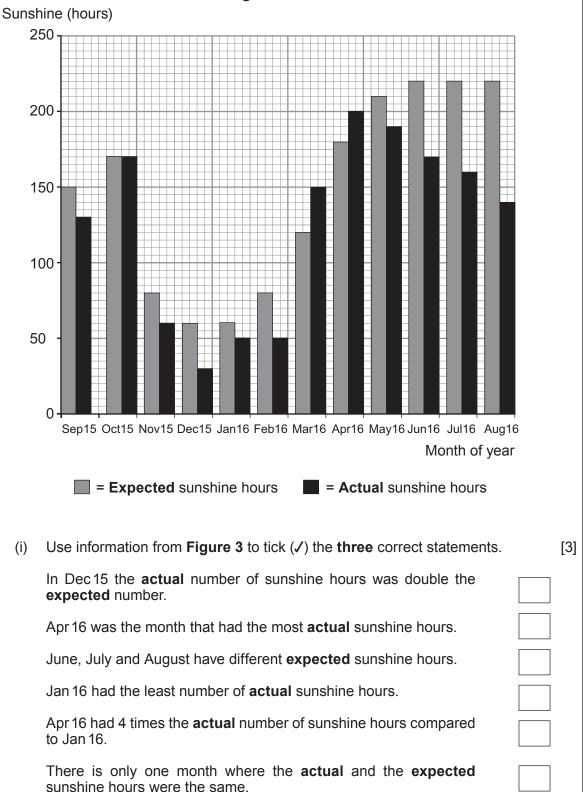


(i)	Describe how the information from Figure 2 supports the general trend shown in Figure 1 .
(ii)	The Welsh MET weather office also had data for the maximum number of sunshine hours for each month. State why the manufacturers were not allowed to use thi data in their advert.

© WJEC CBAC Ltd. (3420UA0-1) Turn over.

(c) In September 2015 the family had PV cells installed on their south facing roof. They collected 12 months of actual data from their PV cells. **Figure 3** compares the **expected** sunshine hours with **actual** sunshine hours. The **expected** sunshine hours data were obtained from local weather station records.

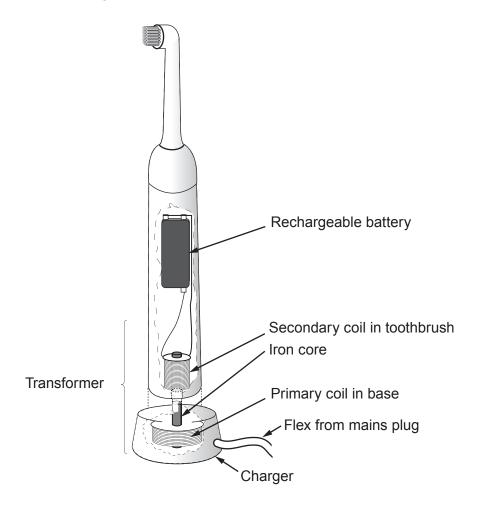




(ii)	In April 16 the PV cells generated 600 kWh. The manufacturers claim the PV cells will produce 3 kW in sunshine. Use an equation from page 2 and Figure 3 to validate this claim. [2]
	PV cells were expected to produce 3400 kWh of electricity. However, the total number uced was 3670 kWh.
(i)	The family saves 29 p for each kWh of energy generated. Calculate how much extra money they saved. [2]
	Extra savings =p
(ii)	If the PV cells continue to generate more energy than expected what effect would this have on their payback time? [1]

[3]

3. The diagram shows a rechargeable toothbrush which contains a transformer.



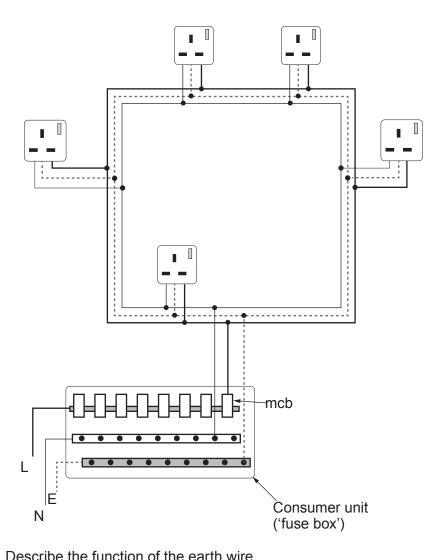
(a)	Explain how a voltage is produced in the secondary coil of the transformer.	[3]
•••••		
(b)	For the following questions, assume that the transformer is 100% efficient.	
, ,	(i) Describe what is meant by 100% efficient.	[2]

Explain how a voltage is produced in the secondary coil of the transformer.

Examine
only

The secondary coil inside the toothbrush has 480 turns. The primary coil in the base has 9200 turns and is connected to the 230V mains. Use an equation from page 2 to calculate the voltage across the secondary coil. [2]	(ii)
Voltage =V	
Given that the current produced in the secondary coil is 100 mA, use an equation from page 2 to calculate the power of the toothbrush. [3]	(iii)
Power = W	

4. (a) The diagram shows a simple ring main circuit for the kitchen of a house. The sockets are used to supply a tumble dryer with a current of 9 A, a kettle with 10 A and a toaster with 5 A all at the same time.



(i)	Describe the function of the earth wire.	[2]
•••••		
(ii)	State two advantages of a miniature circuit breaker (mcb) over a fuse.	[1]

	(iii) 	The cable of the ring main can safely have 21 A passing through it. Explain why it is safe to use all of these appliances at the same time.	xaminer only
(b)	The	diagram shows some water being heated in a metal saucepan.	
		Metal saucepan Water Hot plate	
	Expl	ain in terms of particles how heat is transferred to all of the water by conduction and ection. [4]	
			9

Turn over.

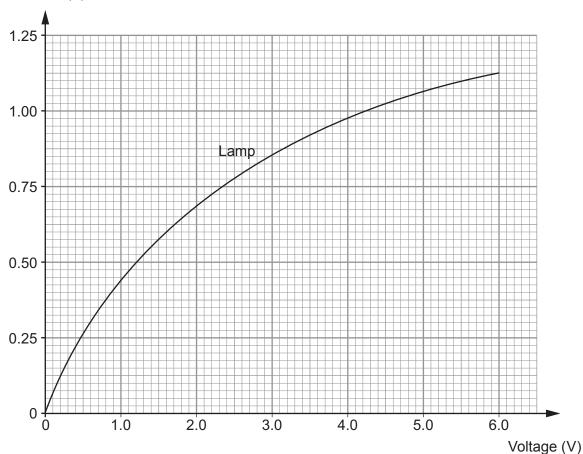
5. In a practical lesson, a group of pupils investigate the voltage across and current through a lamp and a resistor. They draw a graph from their results for the **lamp**. It is shown below.

The current through the resistor is measured and recorded in a table which is shown below.

Voltage across the resistor (V)	1.0	2.0	4.0	6.0
Current through the resistor (A)	0.20	0.40	0.80	1.20

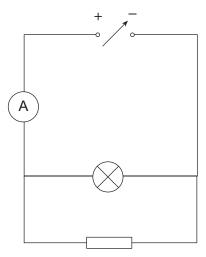
(a) (i) Plot the data for the resistor on the grid below and draw a suitable line. [2]

Current (A)



(ii) Describe how the current through the **lamp** changes as the voltage applied to it is varied. [2]

(b) Finally, the group connects the two components in parallel with a variable voltage power supply and an ammeter.



(i) Use the graph and an equation from page 2 to calculate the resistance of the lamp at 3.0 V. [2]

Resistance = Ω

(ii) Calculate the ammeter reading at 3.0 V.

Current = A

(iii) Calculate the total resistance of the circuit at 3.0 V.

[2]

[2]

Resistance = Ω

iv)	Explain, in terms of current, why the whole circuit has less resistance than t resistance of either component.		Examiner only
(v)	The voltage supply is increased from 0V to 6.0V. Explain how the graph show that the lamp has a bigger resistance than the resistor at 6.0V.	ws [2]	
vi)	Use the graph and without calculations but giving clear reasoning, compare t powers of the lamp and the resistor between 0 and 6.0 V.	the [2]	

		17	
6.	(a)	The meaning of the word "latent" is "hidden". In terms of latent heat it suggests that the heat does something that is hidden. The value of the specific latent heat of fusion for ice is 334 000 J/kg and the value of the specific latent heat of vaporisation for water is 2 260 000 J/kg. Suggest why the word "latent" is used and account for the difference in the two values in terms of the behaviour of molecules. [6 QER]	Examiner only

Turn over.

Ξха	miner
0	nly

(b) (i) A recycling company aims to melt 500 kg of aluminium in one hour. The aluminium, at an initial temperature of 20 °C is to be completely melted at 660 °C in a furnace of power 87 kW.

Use equations from page 2 and the information below to determine whether it is possible to meet the deadline. [6]

Specific heat capacity of aluminium, $c = 900 \,\mathrm{J/kg}\,^\circ\mathrm{C}$ Melting point of aluminium = $660\,^\circ\mathrm{C}$ Specific latent heat of fusion of aluminium, $L = 400\,000\,\mathrm{J/kg}$

(ii)	State why, in practice, it would take a lot longer than the time calculated above.	[1]

7. (a) (i) Complete the list showing the parts of the electromagnetic spectrum in order. [2]

gamma rays	
X-rays	
visible light	
infra-red	
radio waves	

(ii) State **one** property that is common to all electromagnetic waves.

[1]

(b) Visible light has been used to accurately measure the distance between Earth and the Moon. In 1969, Neil Armstrong and Buzz Aldrin became the first humans to stand on the Moon. One of the jobs that they were required to do was to set up a reflector that faced Earth to allow light to be sent from the Earth, directed at it and be received back at Earth.

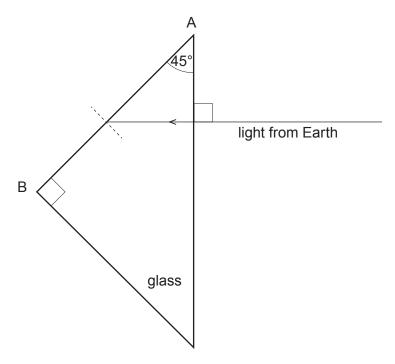
The reflectors have been used to accurately measure the distance from the Moon to Earth and the outcome is that the Moon is found to be getting further away from Earth by about 3.8 cm per year.



Laser light being sent to the Moon from a telescope in Germany.

The reflectors were illuminated from Earth by laser light of wavelength 532 nm. The reflectors are made from glass or plastic prisms. The light is sent in pulses separated by short intervals of time from a laser in a telescope on Earth.

The diagram shows a ray of light entering one of the prisms. The critical angle for the glass is 36°.



- (i) **Complete the diagram** to show the path followed by the light ray shown. [2]
- (ii) Explain why the ray of light would not be reflected back to Earth if it strikes the side AB of the prism at an angle of incidence of 30°. [2]

(iii) The wavelength of light used for measuring the distance to the Moon is 532×10^{-9} m and its frequency is 5.639×10^{14} Hz. Use equations from page 2 to calculate the distance between the Earth and the Moon if laser light is directed to the reflector and is received back again on Earth 2.5626s later. [4] [All workings must be shown for each stage of your calculation.]

Distance = m

(iv)	State why the laser light needs to be sent to the Moon in pulses separated by at least 2.57s instead of in a continuous beam. [1]	only
•••••		
	END OF PAPER	12

© WJEC CBAC Ltd.

(3420UA0-1)

BLANK PAGE

BLANK PAGE